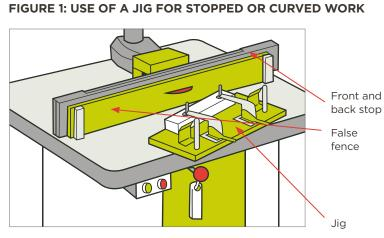


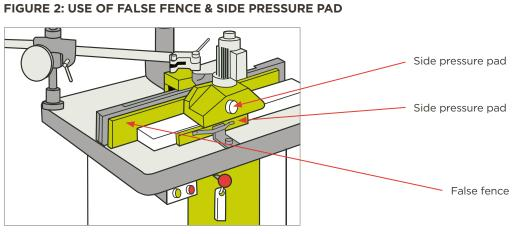
FACT SHEET

VERTICAL SPINDLE MOULDER MACHINE GUARDING

The vertical spindle moulder is one of the most versatile machines in woodworking. It can be used for mouldings, rebates and curved work. However, due to the risk of contact with the tool, and ejection of the tool part or workpiece, it can be hazardous if not used correctly.



For stopped or curved work, a jig should be used with front and back stops and a false fence.



Using a power feed together with a false fence and side pressure pad, would create a suitable guard.

HAZARDS: > Entanglement

PPE:

- from contact with cuttersContact or impact from ejection
- from ejection of tool part or workpiece
- > Noise
- > Dust
- Slips, trips and falls
- Contact, impact or entanglement from moving parts (during maintenance, cleaning & repairs)





TASK - FEED THE WORKPIECE TO THE CUTTER



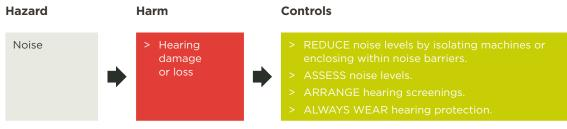
Types of guards include:

- > Adjustable
- > Fixed or interlocked (prevents access under the table to the spindle and drive mechanism)
- > Bell guard (when working with larger workpieces).

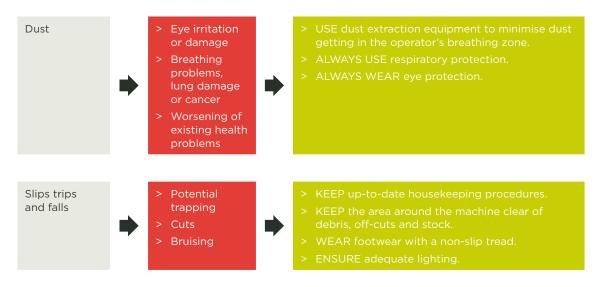


Unsuitable or poorly maintained cutting tools are a hazard if the locking mechanism fails and the blades are thrown out.

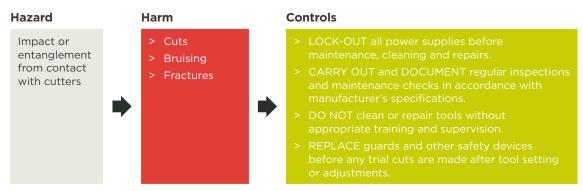
OTHER (NON-MECHANICAL) HAZARDS



A safe noise level over an eight hour day is 85dB(A). A vertical spin moulder machine may exceed this noise intensity.



TASK - MAINTENANCE, CLEANING & REPAIRS



Unless already fitted with a manual brake, moulding machines designed, manufactured or supplied after 2001 should be fitted with a braking device that brings the cutting tool to a stop within 10 seconds; or within 30 seconds if the tooling is not accessible during run-down.

Older machines should be retro-fitted with a braking device.



FIGURE 3: GUARD OVER CUTTERS

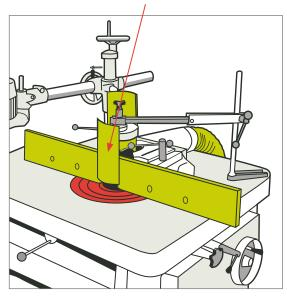
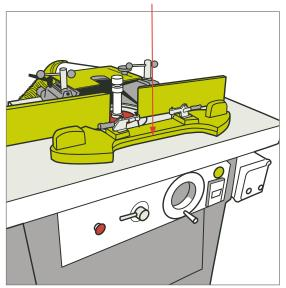


FIGURE 4: POWER FEED

FIGURE 5: JIG FOR HOLDING WOOD



References, current standards and further information can be found on the Safe Use of Machinery project page at: **www.worksafe.govt.nz**

PUBLISHED: APRIL 2014. CURRENT UNTIL REVIEW IN 2017

