

FACT SHEET

PLASTICS GRANULATOR

A plastics granulator shears and smashes scrap plastic to make granules for moulding. Heavy knives are bolted to a rotor turn at high speed, close to a fixed anvil. Plastic offcuts from pressed products are loaded into a small granulator beside the press. Larger quantities are brought to a large granulator.

Granules pass through a screen which limits their maximum size. Granules that fall through the screen are collected for moulding.

FIGURE 1: PLASTIC GRANULATOR

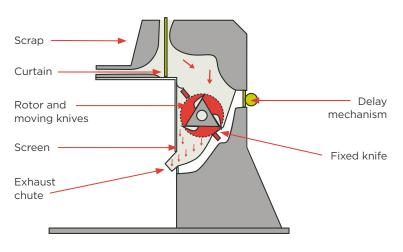
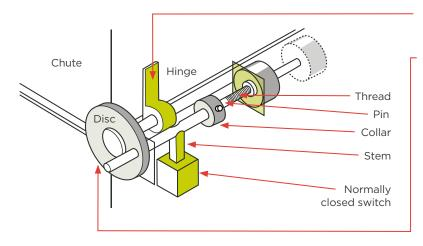


FIGURE 2: SIDE ELEVATION OF PLASTICS GRANULATOR



HAZARDS:

- Contact with knives
- > Entanglement
- > Contact or impact from ejecting plastic
- > Dust
- > Fire & explosion
- > Noise
- > Slips, trips and falls
- > Entanglement from unexpected rotor movement (during maintenance, cleaning & repairs)
- Collision between moving and fixed knives













The delay mechanism and hinge are secured to the chute.

Unscrewing the bolt opens the switch and power to the motor, then allows the disc and attached chute to pivot open.

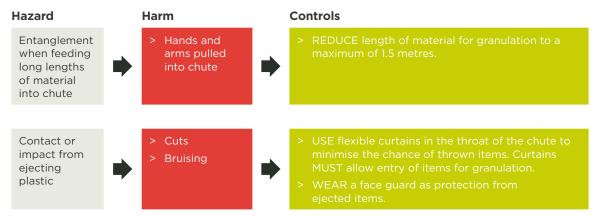
The time taken to unscrew the bolt prevents access to the spinning rotor until after the power is shut off and movement stops.

TASK - LOAD & UNLOAD

Contact with knives while handling rotors > Deep cuts or amputation > ENSURE that the size and shape of the chutes prevents reach to the knives. > USE a paddle to push items into the chute. > CUT material (like plastic sheet) to a MAXIMUM length of 1.5 metres, to prevent entanglement. > NEVER stand on raised supports that increase the chance of reaching the cutters. > KEEP guard interlocks safely maintained.

Rotors are somewhat sluggish, revolving for several seconds after power is turned off. Operators can slip and make contact with sharp knife edges while handling rotors.

TASK - BREAKING DOWN PLASTICS



Items that contact the knives and are thrown back from the chute can be hazardous.

OTHER (NON-MECHANICAL) HAZARDS

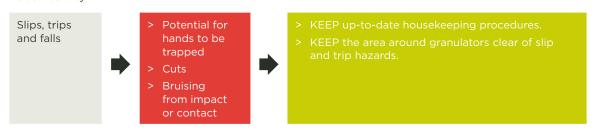




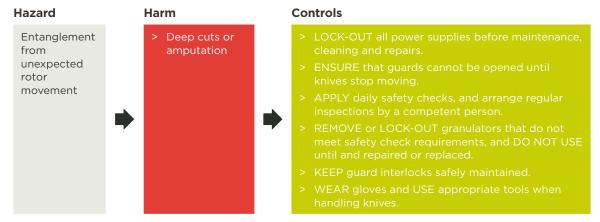
Plastics dust not contained during and after granulation could cause fire and explosion.



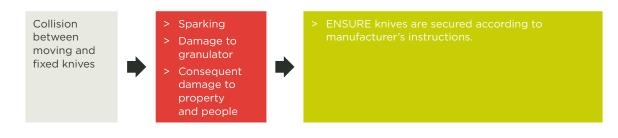
A safe level of noise over an eight hour day is 85dB(A). A plastics granulator may exceed this noise intensity.



TASK - MAINTENANCE, CLEANING & REPAIRS



If additional safeguards are required they MUST be fitted by a competent person working to recognised safety standards. Instructions MUST BE provided in a language that operators understand.





References, current standards and further information can be found on the Safe Use of Machinery project page at: www.worksafe.govt.nz

PUBLISHED: APRIL 2014. CURRENT UNTIL REVIEW IN 2017